

### Nitro Spa Technical Information Pack

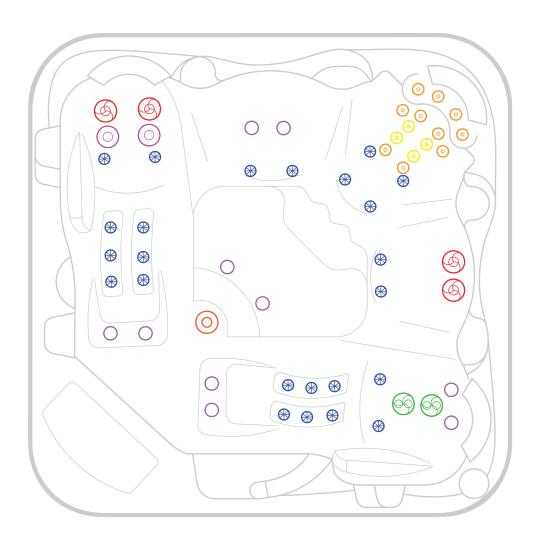


Dimensions: 230 x 230 x 92cm

A large hydrotherapy spa. Room for 5 and includes a neck therapy collar.



Dimensions: 230 x 230 x 92cm





2 x 127mm Twin spinning Jets

4 x 127mm Single Spinning Jets

2 x 127mm Directional Jets

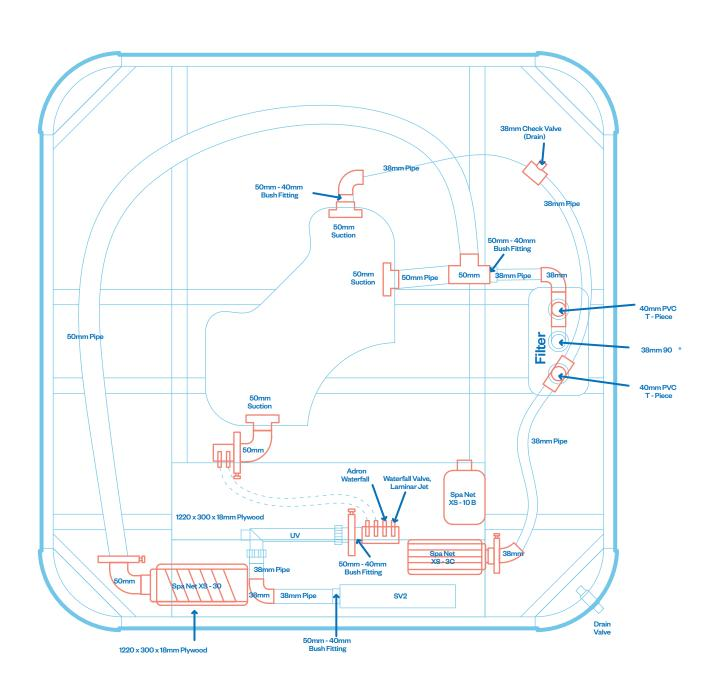
0 10 x 75mm Directional Jets

o 10 x 50mm Directional Jets

4 x 50mm Twin Spinner Jets

24 x 40mm Air Jets

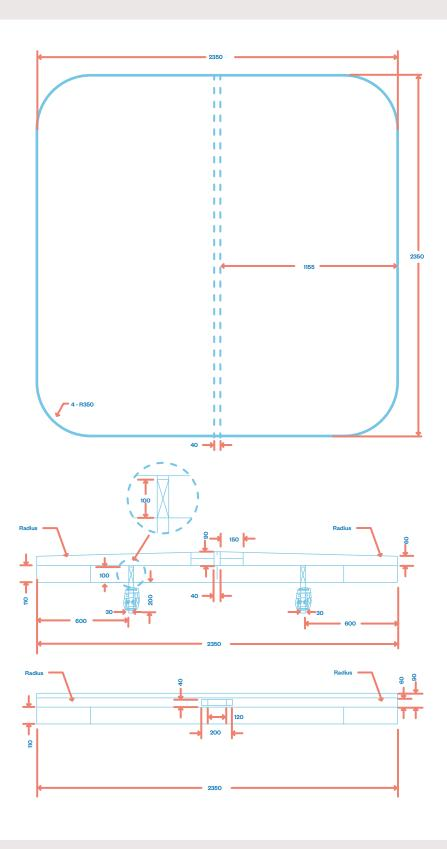












# Nitro.

Hydrotherapy

\* \* \* \* \*

Jets

57 / 71 (Hydroplus)

Volume

1379 litres

Seating

5 seats

**Dimensions** 

 $2.3 \times 2.3 \times .92 \text{m high}$ 

Seat layout



- 1. Neck and shoulder therapy
- 3. Lounger
- 5. Back massage

- 2. Back massage
- 4. Lounger



Conditions apply. Specifications may change without

#### **Features**

#### Spa features

LED backlit water cascade
Spa health indicator
Aromatherapy system
Non-slip backlit drink holders
Backlit laminar jets
SmartSTREAM sound system\*

#### Build

Thermoclad maintainence free cabinet Superior USA made Aristech acrylic Thermobond 4 layer shell construction 12 shell/cabinet colour combinations Timber free 'no rot' Permaframe High impact moulded ABS base Duraflex 'no kink' PVC plumbing

#### Water care

Purezone micro filtration Purezone CD Ozone water clarifyier Purezone UV sterilising system

#### Lighting

Programmable lighting
Underwater LED floodlight
Perimeter & cabinet lighting
Hydroglow jet & topside control lighting

#### Hydrotherapy

Stainless steel jet casings
High pressure volcano jet
Neck therapy collar
Dual hydrotherapy loungers
Individual seat pressure controls
Hydroflow stainless steel spinning jets

#### Control

SpaNet premium control systems Smart phone app remote control\* SmartLINK WIFI connectivity\*

#### Efficiency

Intelligent thermal tuning
High density lockable hardcover
Perimeter insulation
Dual layer insulation
Hybrid heat pump\*
Arctic pack insulation\*

\*optional

#### Specifications

|                               |                | HP             |
|-------------------------------|----------------|----------------|
| Dry weight                    | 385kg          | 397kg          |
| Filled weight (inc cover)     | 1782kg         | 1794kg         |
| Lift weight                   | 501kg          | 515kg          |
| Intuitive spa controller      | SV2            | SV3            |
| Programmable circulation pump | 250W           | 250W           |
| Jet pumps                     | 3HP x 1        | 3HP x 2        |
| Variable speed airblower      | 1000W          | 1000W          |
| Variable output heater        | 3kW max        | 6kw max        |
| Electrical requirements       | 15 amps<br>max | 32 amps<br>max |
|                               |                |                |

#### Warranties

| Frame                   | Lifetime |
|-------------------------|----------|
| Shell structure         | 10 years |
| Acrylic surface         | 5 years  |
| Jets, plumbing & heater | 5 years  |
| Pumps & equipment       | 2 years  |